Annual General Meeting

An Interconnected World: Preparing the Ontario Pork Sector

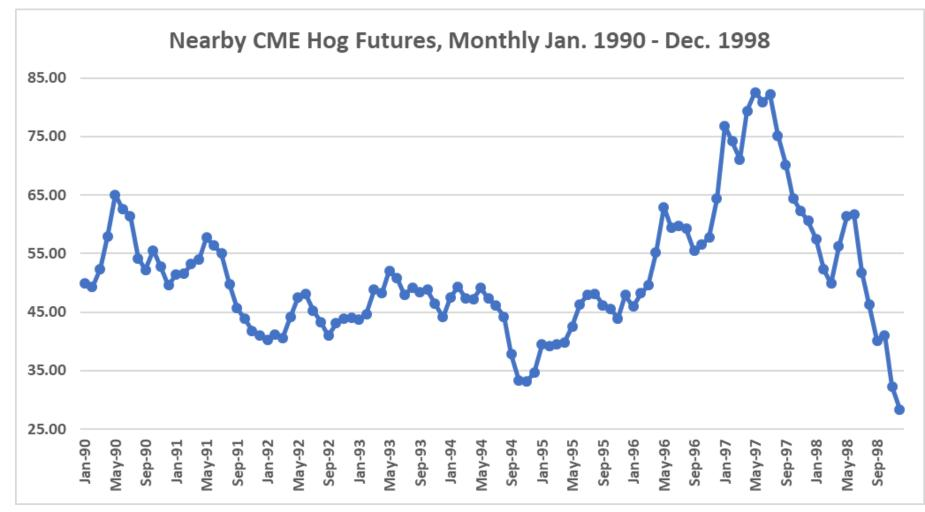
March 19-20, 2019 Delta Guelph Hotel and Conference Centre



Glynn T. Tonsor, Dept. of Ag. Economics, Kansas State University

Email: gtonsor@ksu.edu

Twitter: @TonsorGlynn



>65% price decline in 18 months "raises questions"! (July 1997 – Dec. 1998)

Congress passed "Livestock Mandatory Reporting Act of 1999"

Congress passed "Livestock Mandatory Reporting Act of 1999"

USDA AMS implemented LMR on April 2, 2001

Congress passed "Livestock Mandatory Reporting Act of 1999"

USDA AMS implemented LMR on April 2, 2001

- LMR Act must be reauthorized every 5 years
 - 2006 Act separated reporting requirements for sows/boars from barrows/gilts
 - 2010 Act added mandatory reporting of wholesale pork cuts
 - 2015 Act added definition & reporting requirements for negotiated formula & late-day purchases
 - Current LMR authority expires Sept. 30, 2020

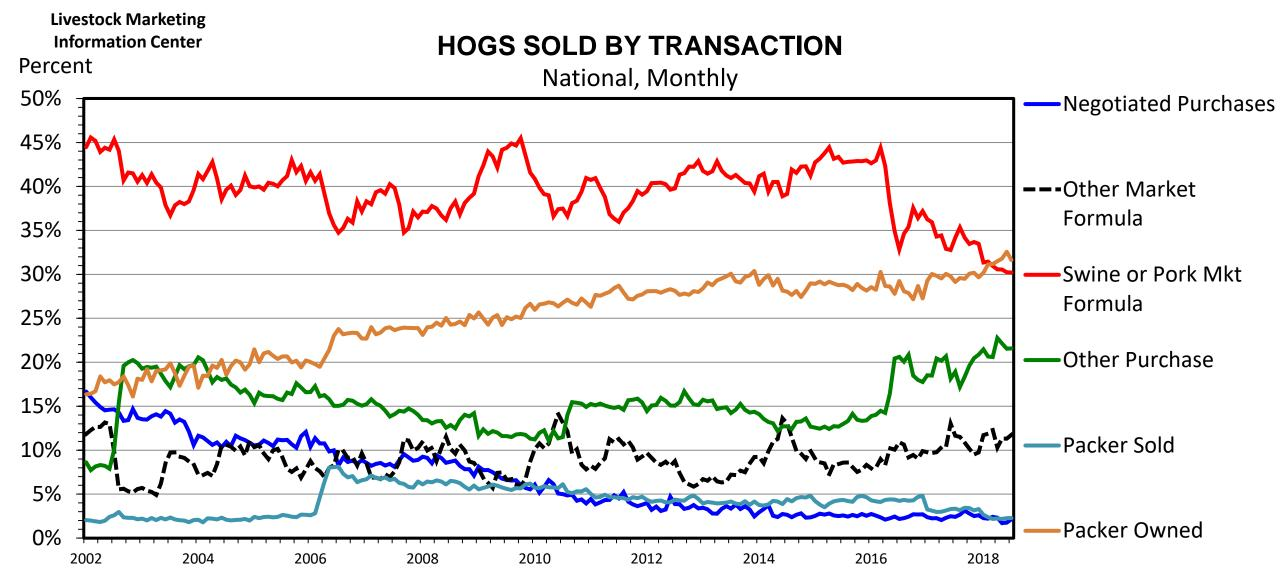
USDA AMS Barrow & Gilt Price Reporting - 4

1. Negotiated in the Spot Market (e.g. hog priced "directly")

- 2. Swine/Pork Market Formula (e.g. hog priced on USDA hog or pork cutout values)
- 3. Other Market Formula (e.g. hog priced using CME or other base)

4. Other Purchasing Arrangements (catch-all category)

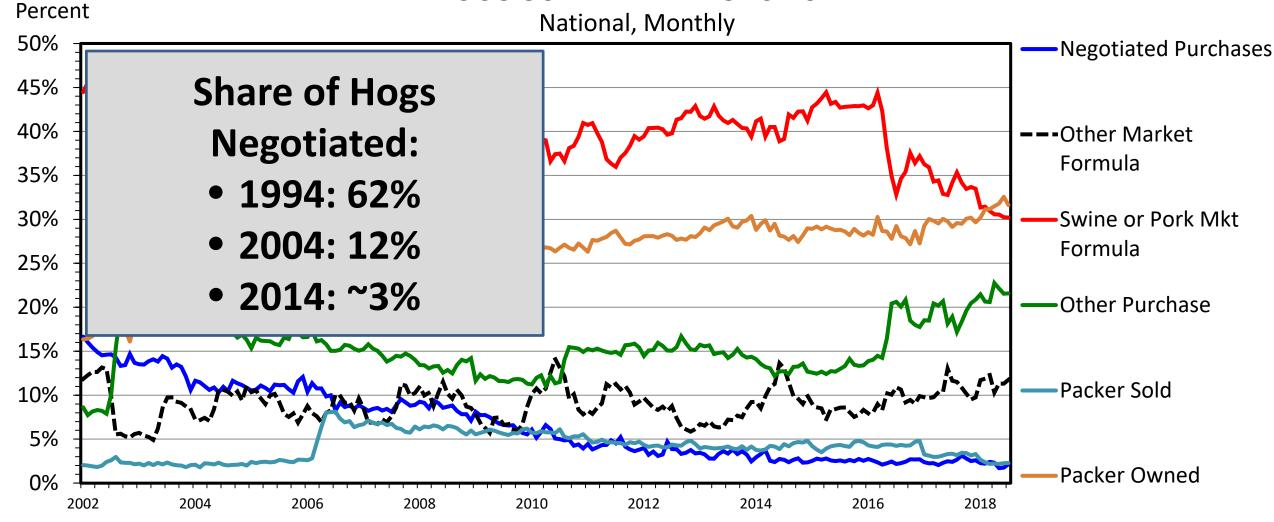
Data Source: USDA-AMS



Data Source: USDA-AMS

Livestock Marketing Information Center

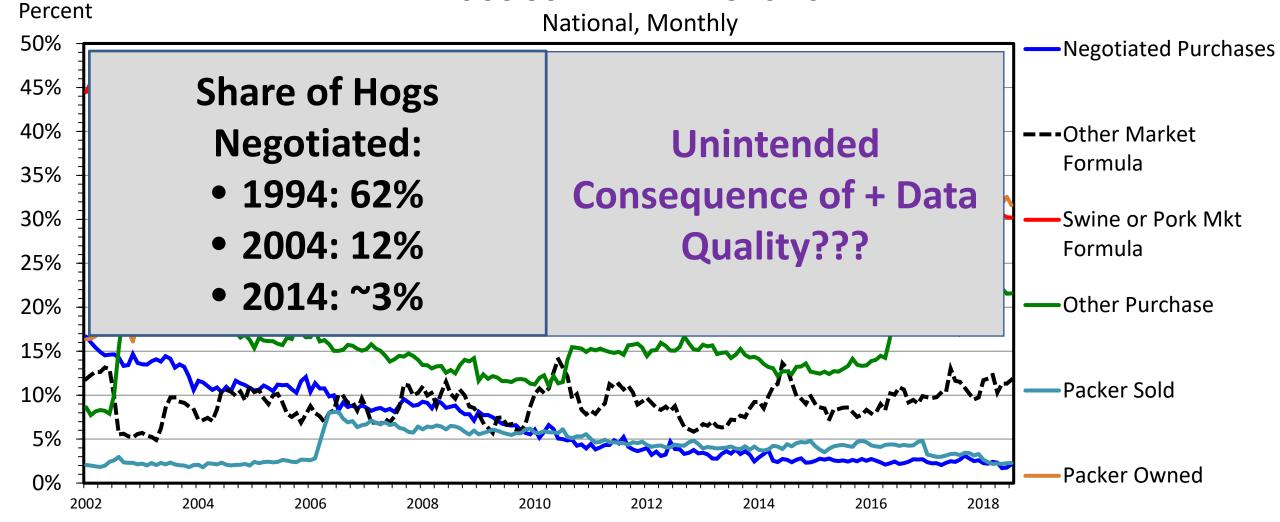
HOGS SOLD BY TRANSACTION



Data Source: USDA-AMS

Livestock Marketing Information Center

HOGS SOLD BY TRANSACTION



1. Mandatory reporting by plants w/ 100,000 or more barrows/gilts per year

- 1. Mandatory reporting by plants w/ 100,000 or more barrows/gilts per year
- 2. Confidentiality
 - □USDA can't reveal firm-specific information / Can limit reported info

Confidentiality Guidelines for the Livestock Mandatory Reporting Program

••

The Livestock Mandatory Reporting Act of 1999 requires USDA to publish mandatory data on livestock and meat price trends, contracting arrangements, and supply and demand conditions <u>in</u> <u>a manner that protects the identity of reporting entities and preserves the confidentiality of proprietary transactions</u>.

- 1. Mandatory reporting by plants w/ 100,000 or more barrows/gilts per year
- 2. Confidentiality
 - □USDA can't reveal firm-specific information / Can limit reported info
- 3. Differentiation
 - ☐ Reflects consumer demand / Can thin & censor reported info

- 1. Mandatory reporting by plants w/ 100,000 or more barrows/gilts per year
- 2. Confidentiality
 - □USDA can't reveal firm-specific information / Can limit reported info
- 3. Differentiation
 - ☐ Reflects consumer demand / Can thin & censor reported info
- 4. Some past "heavy negotiating" producers becoming packer owners

Price Relationships

How a producer's price is established matters!

• Furthermore, if using formulas - Which reference value used matters!

USDA AMS Barrow & Gilt Prices (Producer Sold) March 4, 2019

	Neç	gotiated	ther Market Formula ures/Options)	Sw Mai	vine or Pork rket Formula	Oth Ar	ner Purchase rrangement	Negotiated Formula		als/Wtd Avg
Head Count		6,157	48,855		124,039		102,978	320	2	282,349
Base Price	\$	44.90	\$ 60.56	\$	49.91	\$	61.19	*	\$	55.70
Head Count %		2.2%	17.3%		43.9%		36.5%	0.1%		
Base Price VS										
Negotated	\$	-	\$ 15.66	\$	5.01	\$	16.29		\$	10.80

National Hog Farmer



MARKETING

A primer on hog prices

Just what goes into the hog price these days? Here's a look at the factors involved

Steve Meyer | Sep 03, 2018

National Hog Farmer



- Hogs are NOT homogeneous,
 Sold at different times, &
 nobody has full/perfect info.
 - So why do we expect "One Price"?

MARKETING

A primer on hog prices

Just what goes into the hog price these days? Here's a look at the factors involved

Steve Meyer | Sep 03, 2018

National Hog Farmer



MARKETING

A primer on hog prices

Just what goes into the hog price these days? Here's a look at the factors involved

Steve Meyer | Sep 03, 2018

- Hogs are NOT homogeneous,
 Sold at different times, &
 nobody has full/perfect info.
 - So why do we expect "One Price"?

- Prices under different transaction types vary
 - Variation often extreme during large supply or demand shocks

USDA AMS Barrow & Gilt Prices (Producer Sold) March 4, 2019

	Neg	gotiated	her Market Formula ures/Options)	rine or Pork rket Formula	ner Purchase rrangement	Negotiated Formula		als/Wtd Avg
Head Count		6,157	48,855	124,039	102,978	320	2	282,349
Base Price	\$	44.90	\$ 60.56	\$ 49.91	\$ 61.19	*	\$	55.70
11 10 10		0.00/	47.00/	10.00/	00 70/	2.42/		
Head Count %		2.2%	17.3%	43.9%	36.5%	0.1%		
Base Price VS								
Negotated	\$	-	\$ 15.66	\$ 5.01	\$ 16.29		\$	10.80

Apr CME LH:
-\$14 since
early October
2018

Likely higher cost of production:
ABF, Betaagonist free,
Stall-Free, etc...

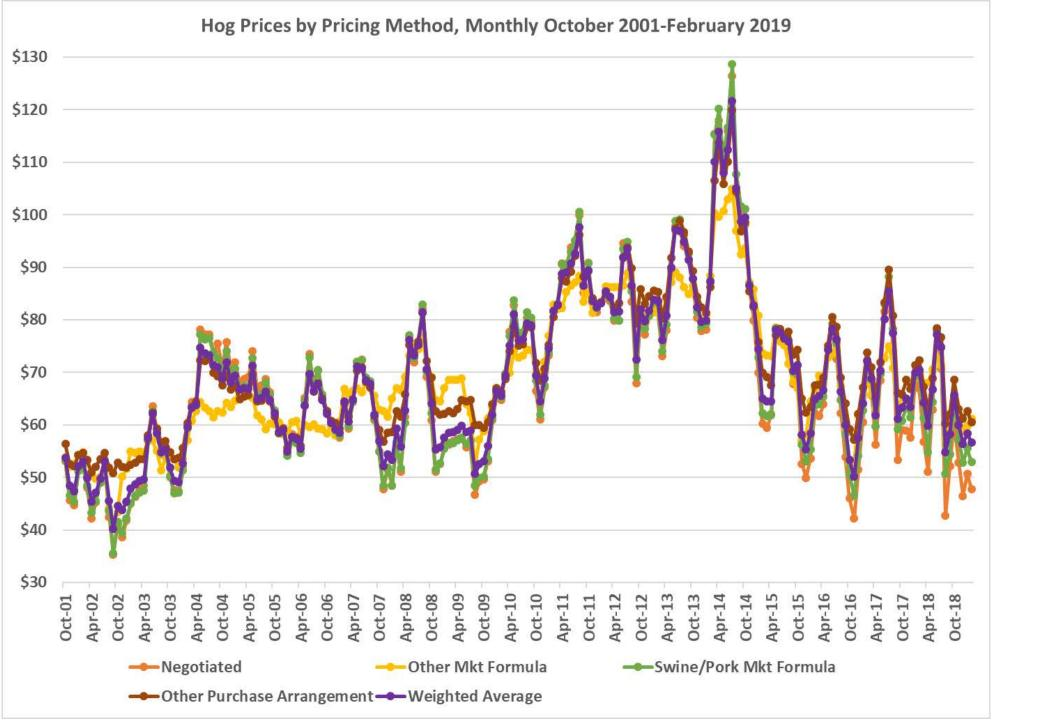
USDA AMS Barrow & Gilt Prices (Producer Sold) March 4, 2019

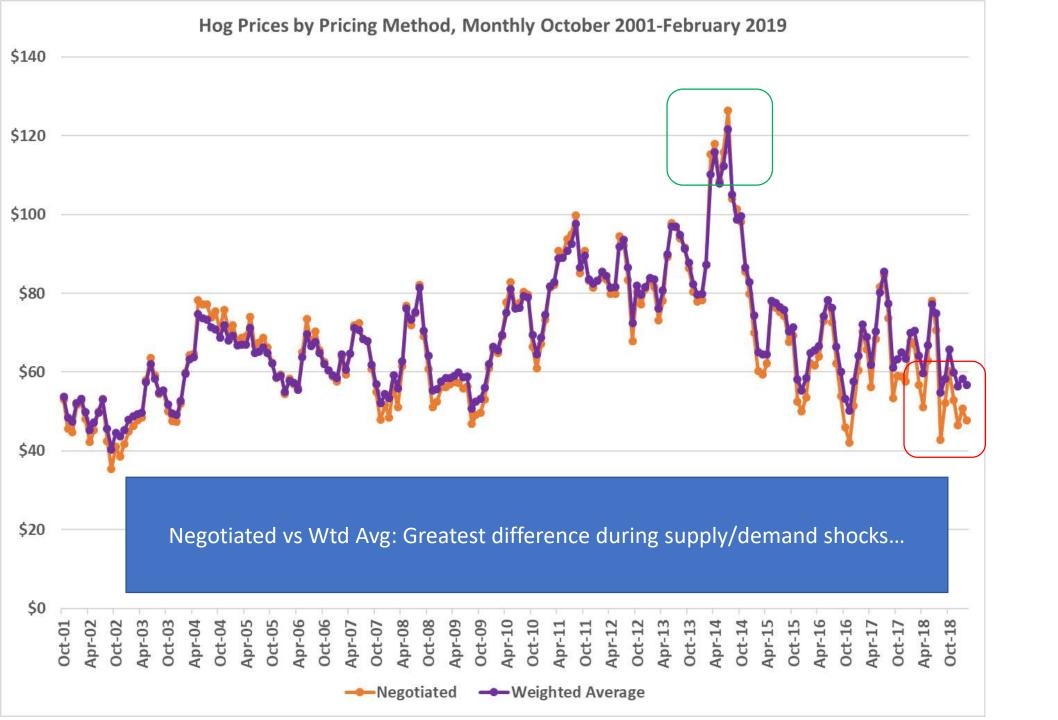
	Ne	gotiated	her Market Formula ures/Options)	rine or Pork rket Formula	ner Purchase rrangement	Negotiated Formula		als/Wtd Avg
Head Count		6,157	48,855	124,039	102,978	320	2	282,349
Base Price	\$	44.90	\$ 60.56	\$ 49.91	\$ 61.19	*	\$	55.70
Head Count %		2.2%	17.3%	43.9%	36.5%	0.1%		
Base Price VS								
Negotated	\$	-	\$ 15.66	\$ 5.01	\$ 16.29		\$	10.80

Not many producers received \$44.90

\$55.70 is "more representative" of price received

https://www.ams.usda.gov/mnreports/lm hg200.txt

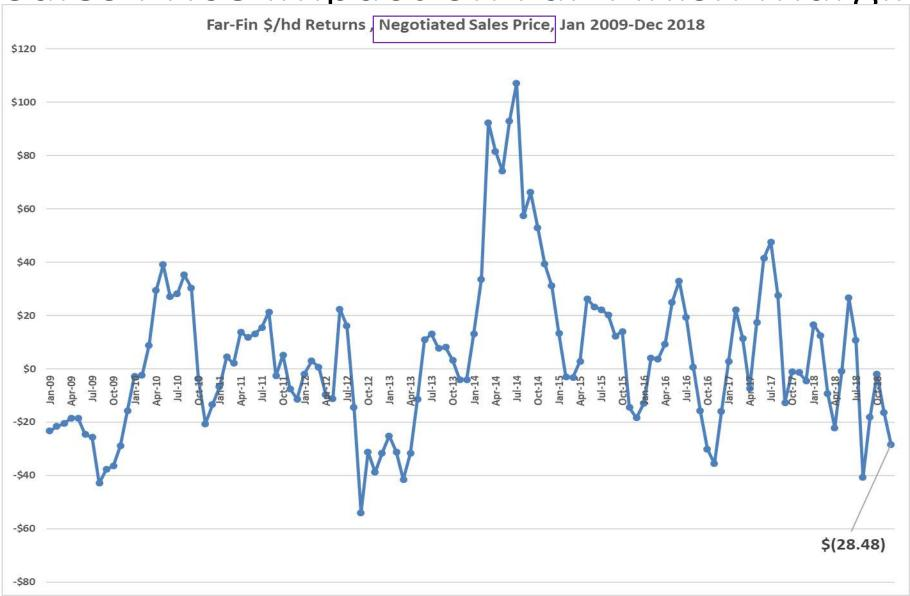




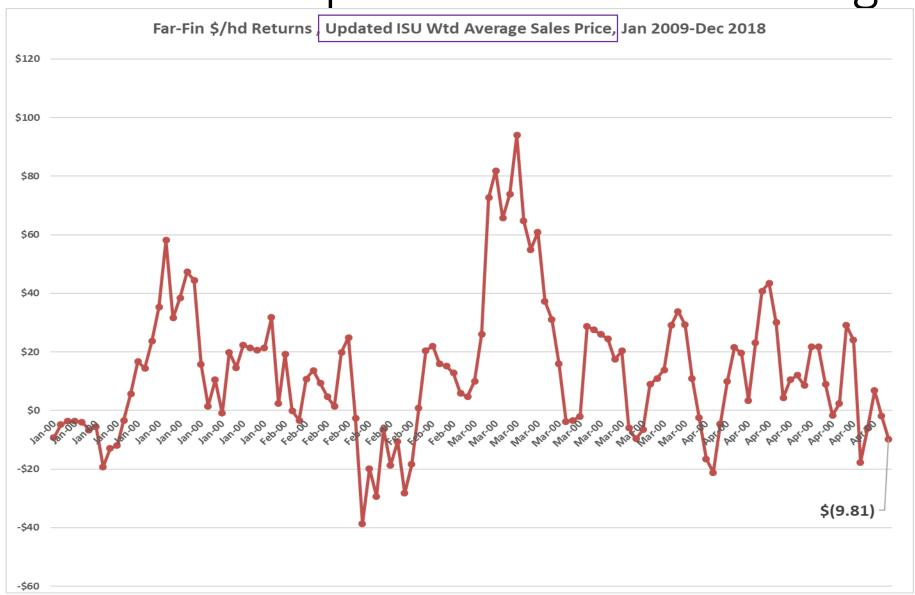
Price Relationships

- Pork prices now impact formula priced hogs more than in the past
 - Anecdotally, 30-35% of formula priced hogs are priced using the cutout (CME DLR, Sept. 21, 2018)
- Note "Other Purchase Agreement" category is a catch-all for hogs not fitting other 3 buckets (Negotiated, Pork Market Formula, Other Market Formula)
 - Includes production cost factors, non-carcass premiums, racto-free, etc.
 - Market share grew in early 2016 w/ shift from Swine/Pork Formula

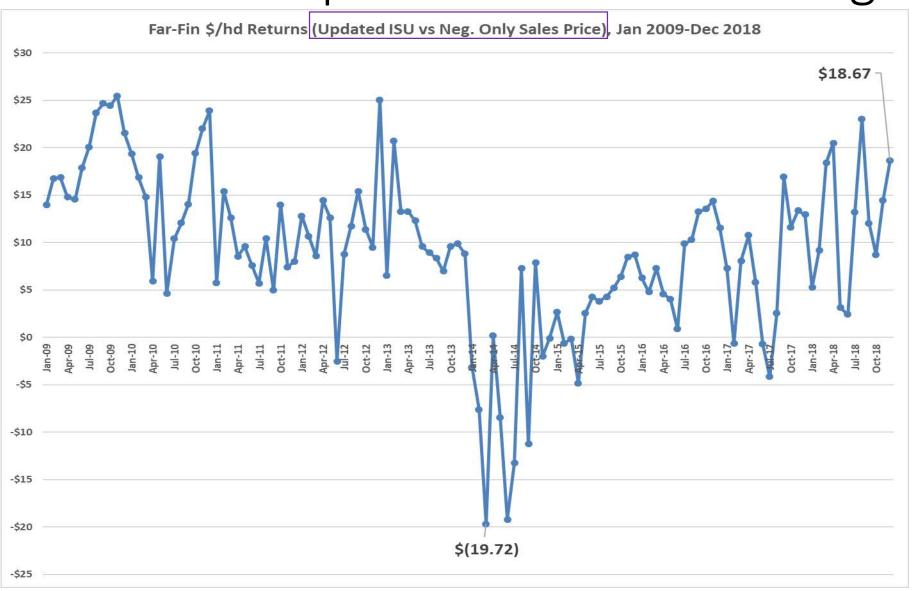
Sales Price impact on Far-Finish Margins...



Sales Price impact on Far-Finish Margins...



Sales Price impact on Far-Finish Margins...



Price Premium Insights

 USDA began reporting non-carcass premiums March 2016 (LM_HG25; weekly Monday report)

Price Premium Insights

LM_HG250

Des Moines, Iowa Mon, Feb 25, 2019 USDA Market News

NATIONAL WEEKLY DIRECT SWINE NON-CARCASS MERIT PREMIUM

FOR WEEK ENDING Saturday, February 23, 2019

	Value Range*	Average*
VOLUME	0.00 - 0.00	0.00
TRANSPORTATION	0.16 - 3.05	1.47
DELIVERY TIME	0.25 - 3.15	0.82
BREED	0.00 - 0.00	0.00
PORK QUALITY ASSURANCE	0.00 - 0.00	0.00
BETA AGONIST FREE	0.30 - 1.50	0.67
OTHER **	0.30 - 15.00	3.84

Added Aug 2017, per industry request to USDA AMS

^{*} Prices reported per hundred pounds carcass basis

^{**} OTHER category includes: Animal Welfare, Antibiotic Free, Diet/Feed, Genetics, Meat Quality, Process Verified Program, Sow Housing and Weight *** Price not reported due to confidentiality, For more information visit: www.ams.usda.gov/sites/default/files/media/ConfidentialityGuidelines.pdf

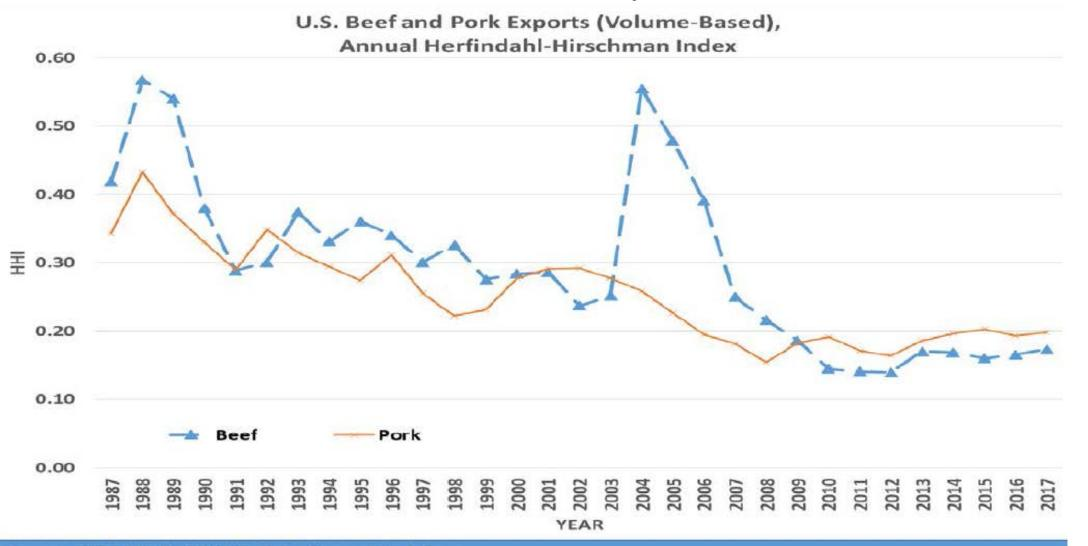
Never a dull day...

• International trade situation is complex & dynamic

ASF and related concerns persist

Concentration of U.S. Red Meat Exports

https://www.agmanager.info/livestock-meat/marketing-extension-bulletins/trade-and-demand/concentration-us-red-meat-exports



Never a dull day...

- International trade situation is complex & dynamic
- ASF and related concerns persist

- When will U.S./global recession occur?
 - Consumer demand matters!

Consider how much phones have changed...



Sources: http://www.gizmag.com/mobile-pnone-40-year-anniversary-photos/25677/ http://imgkid.com/old-rotary-phone.shtml http://imgkid.com/old-rotary-phone.sht

Consider how much MORE phones WILL change...



More information available at:



This presentation will be available in PDF format at:

http://www.agmanager.info/contributors/tonsor

Glynn T. Tonsor
Professor
Dept. of Agricultural Economics
Kansas State University

Email: gtonsor@ksu.edu

Twitter: @TonsorGlynn